




Remove about 40 mm of the plastic sheath

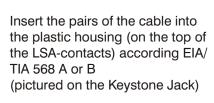


Remove the plastic cover of the LSA-contacts




Prepare the cable befor the insertion











Use the insertion tool (partnr. 39931.1) to punch down the wires into the LSA-contacts



Use an appropriate wire cutter to cut off the excess lenght of the wires





Fit the plastic cover on the Keystone Jack